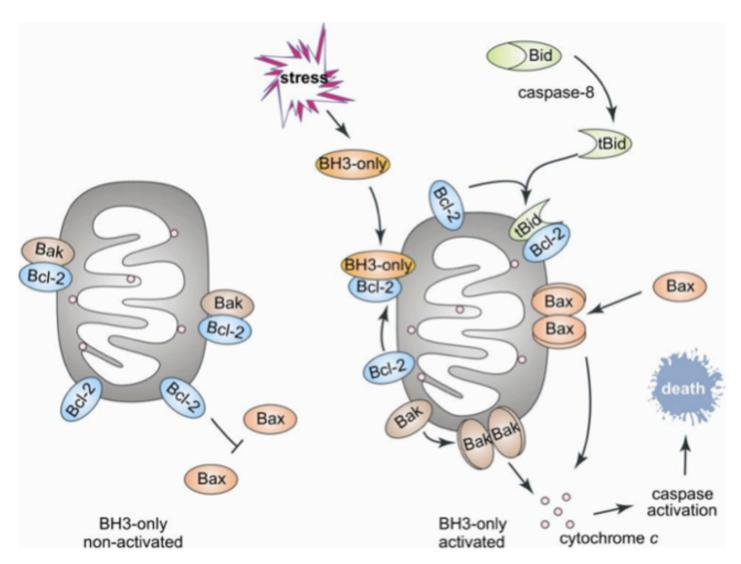


BCL-2 Inhibitors in Follicular Lymphoma

John Gerecitano, MD, PhD
Clinical Director, Lymphoma Outpatient Services
Lymphoma Service/Developmental Therapeutics Clinic
Department of Medicine
Memorial Sloan-Kettering Cancer Center

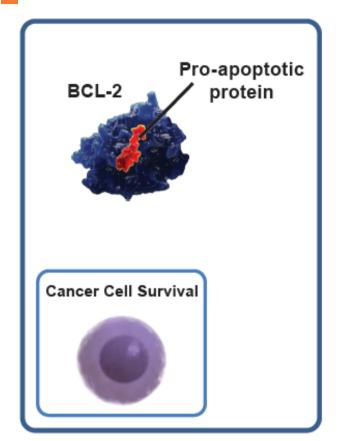


BCL-2 is an Important Inhibitor of Apoptosis in Many Types of NHL

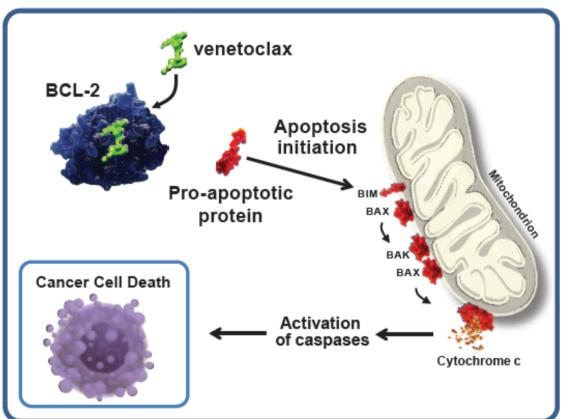




BCL-2 Inhibitors in NHL/CLL



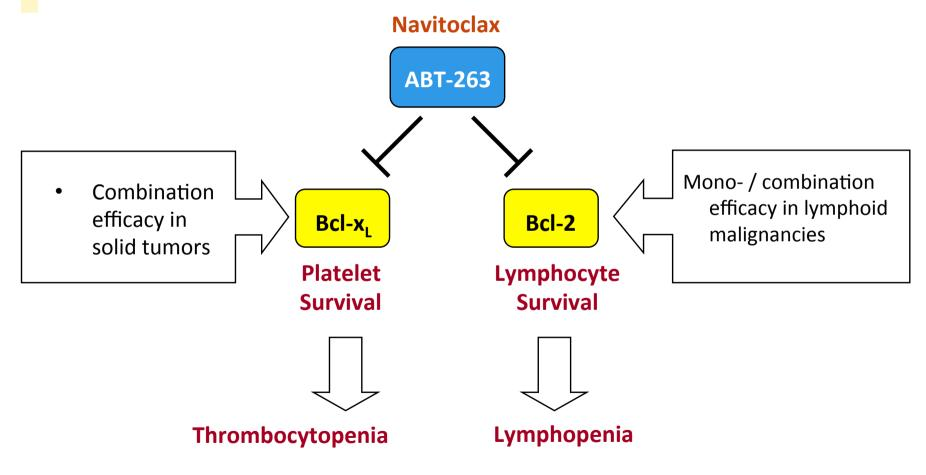
BCL-2 overexpression allows cancer cells to evade apoptosis by sequestering pro-apoptotic proteins.¹⁻³




Venetoclax binds selectively to BCL-2, freeing pro-apoptotic proteins that initiate programmed cell death (apoptosis).⁴⁻⁶

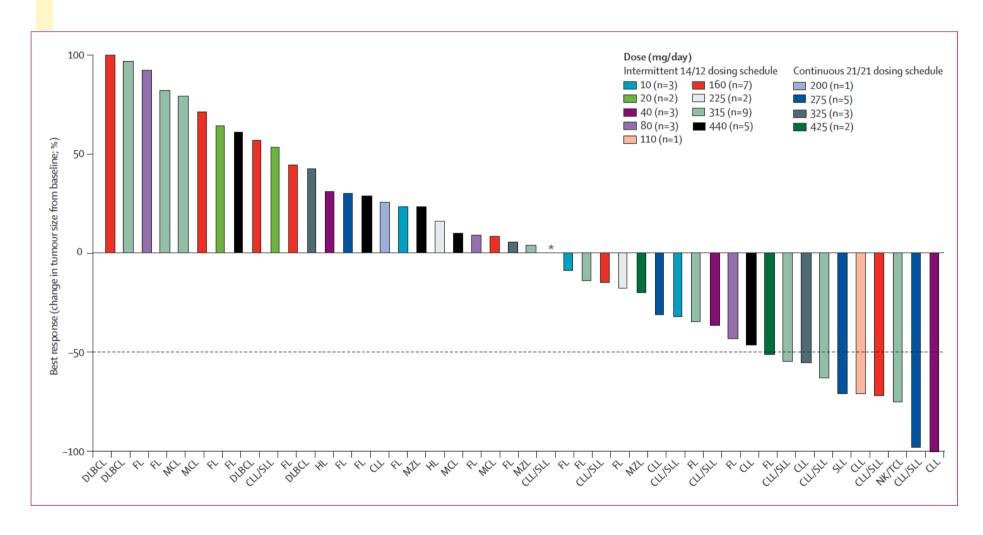



BCL-2 Inhibitors in NHL/CLL



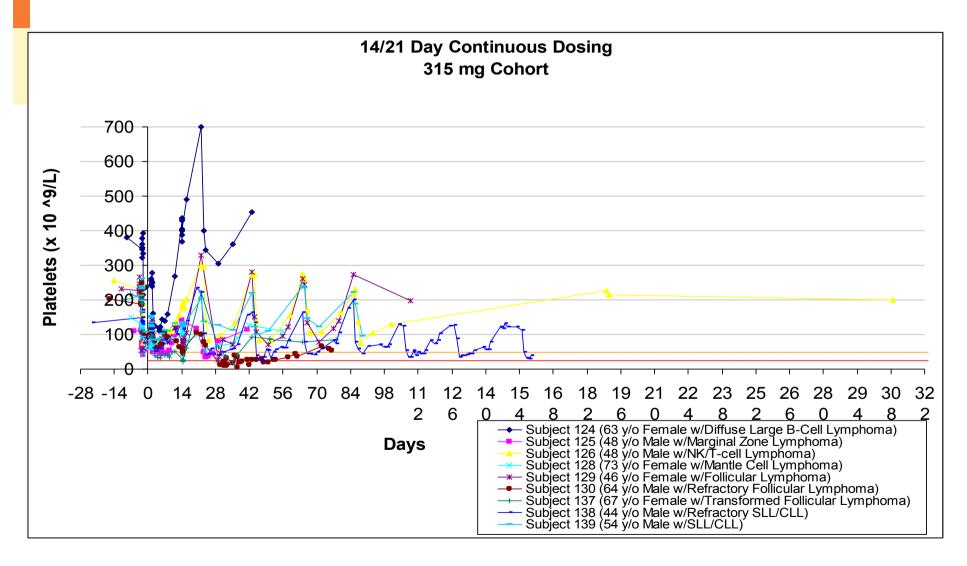


Navitoclax Phase 1 Trial in NHL



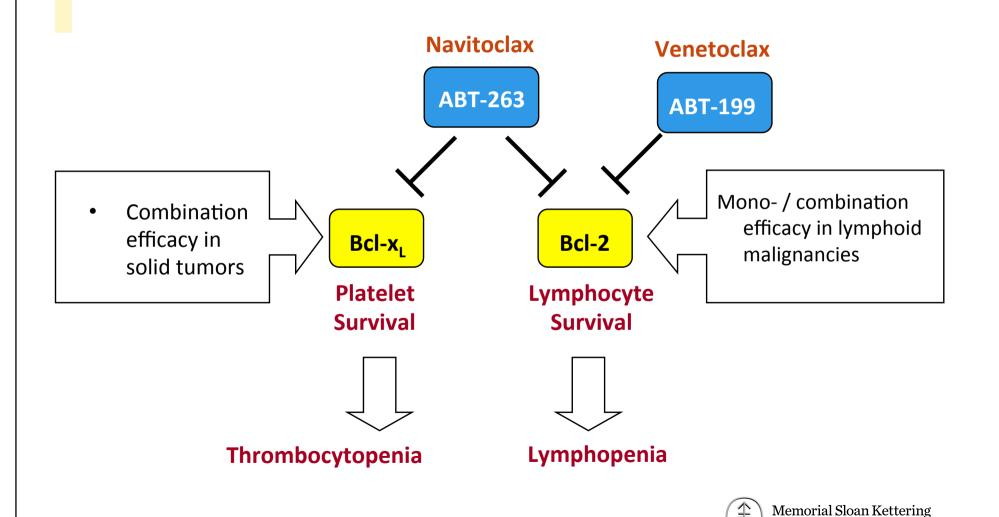


Navitoclax Phase 1 Trial in NHL





BCL-2 Inhibitors in NHL/CLL



Cancer Center

Venetoclax Arm B (NHL) Treatment-Emergent Adverse Events (TEAEs)

All Grade AEs (in ≥ 15% patients), n (%)	N=106
Any AE	103 (97)
Nausea	51 (48)
Diarrhea	47 (44)
Fatigue	43 (41)
Decreased appetite	22 (21)
Vomiting	22 (21)
Anemia	19 (18)
Constipation	19 (18)
Headache	19 (18)
Neutropenia	19 (18)
Cough	18 (17)
Back pain	17 (16)
Upper respiratory tract infection	16 (15)

Grade 3/4 AEs (in ≥ 5% patients), n (%)	N=106
Any Grade 3/4 AE	57 (54)
Anemia	17 (16)
Neutropenia	13 (12)
Thrombocytopenia	10 (9)
Fatigue	6 (6)

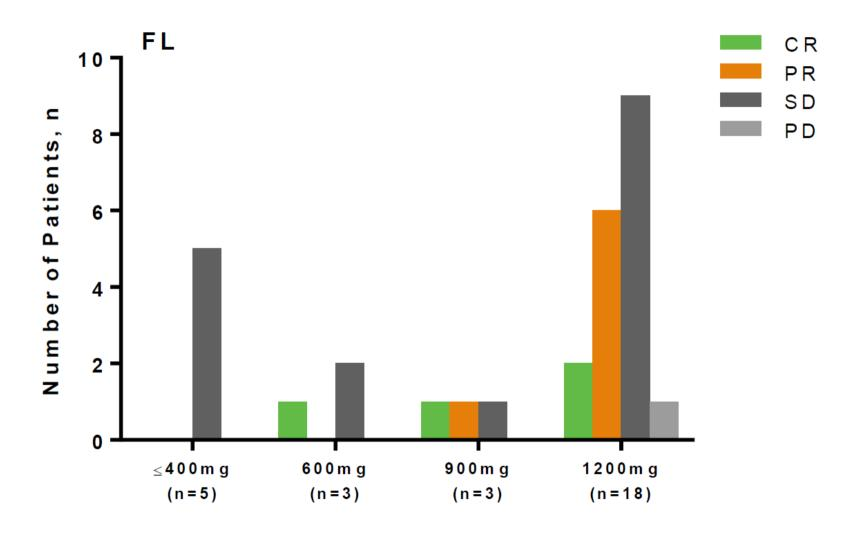
Serious Adverse Events (in ≥2 patients), n (%)	N=106
Any SAE	35 (33)
Diarrhea	3 (3)
Hyponatremia	3 (3)
Influenza	3 (3)

Venetoclax Phase 1 NHL Responses by Histology – All Doses

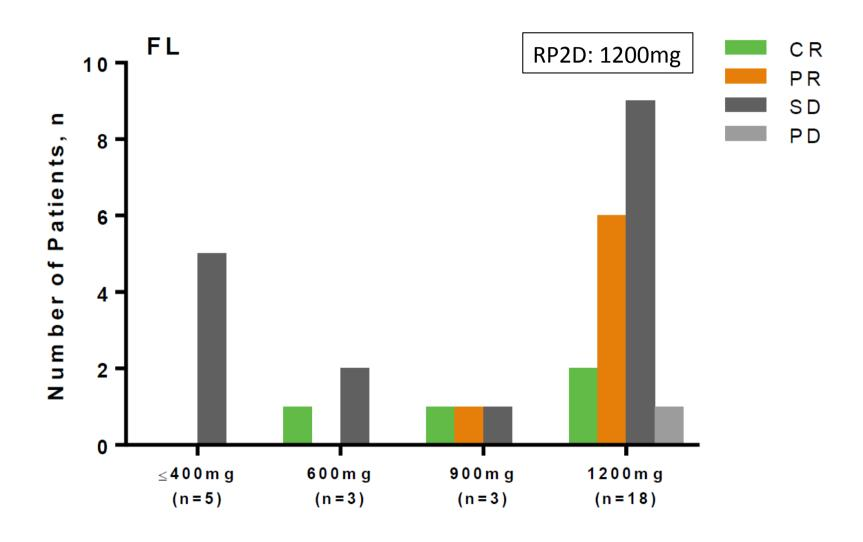
Best Objective Response, n (%)	All N=106	MCL n=28	FL n=29	DLBCL n=34	DLBCL- RT n=7	WM n=4	MZL n=3
Overall Response	47 (44)	21 (75)	11 (38)	6 (18)	3 (43)	4 (100)	2 (67)
CR	14 (13)	6 (21)	4 (14)	4 (12)	0	0	0
PR	33 (31)	15 (54)	7 (24)	2 (6)	3 (43)	4 (100)	2 (67)
SD	32 (30)	5 (18)	17 (59)	8 (24)	2 (29)	0	0
PD	23 (22)	1 (4)	1 (4)	19 (56)	1 (14)	0	0

- 4 patients discontinued prior to assessment
- n=1 with MM had PD

Venetoclax in FL: Responses May Be Dose-Related



Venetoclax in FL: Responses May Be **Dose-Related**



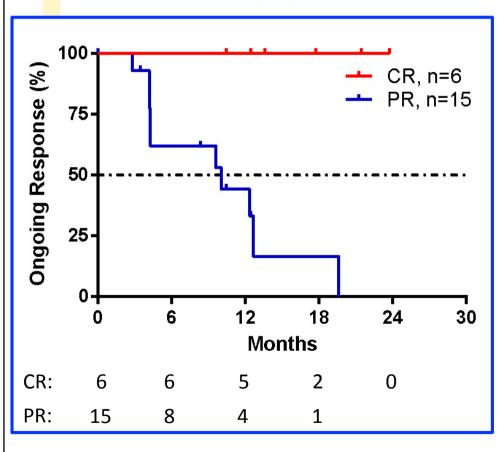
As of September 15, 2015

Gerecitano et al, ASH 2015 Davids et al, JCO 2016

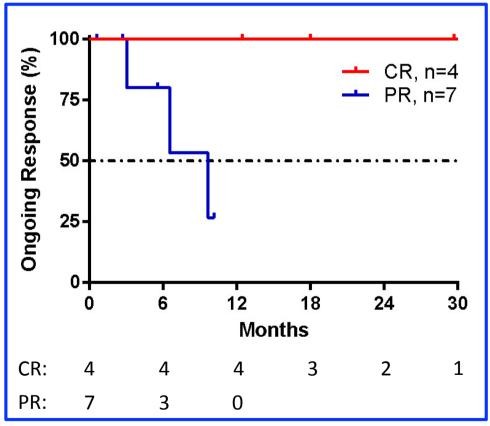


Venetoclax Phase 1 Duration of Response in MCL and FL

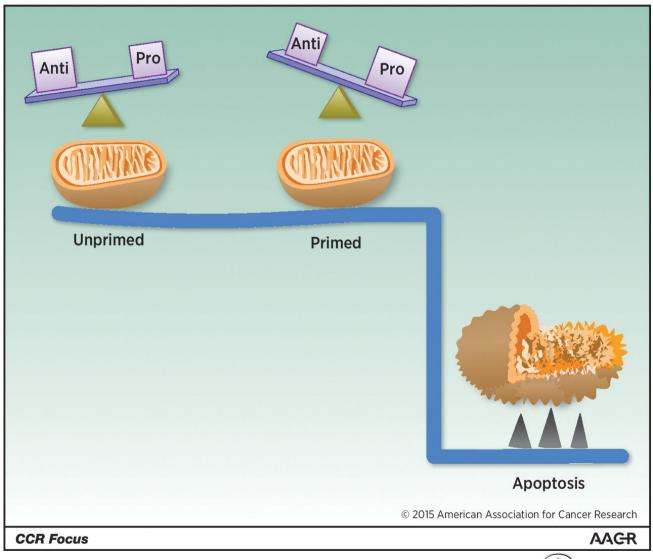
Mantle cell lymphoma



Follicular lymphoma

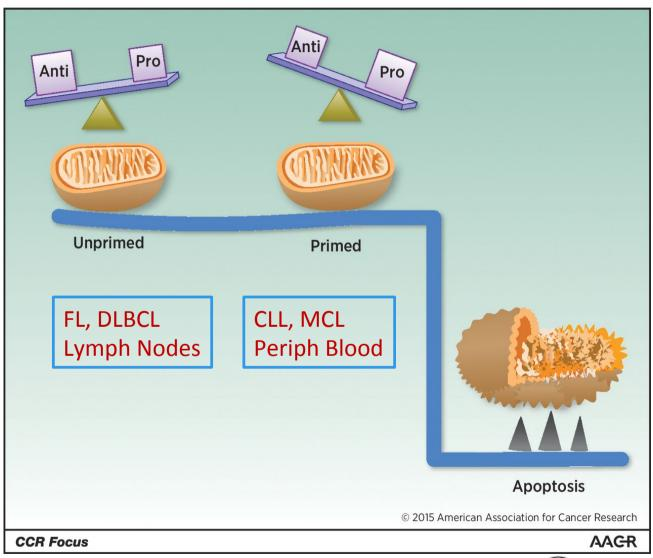


Is Priming a Determinant of Response?





Does Priming Differ Between Histologies/Sites?





Venetoclax in NHL Conclusions

- Venetoclax demonstrated an acceptable safety profile in patients with R/R
 NHL
 - The maximum tolerated dose was not reached with doses up to 1200 mg evaluated
 - Lab TLS was observed in 2 patients with high risk disease and was managed effectively
 - Limited cytopenias could be managed in most patients without treatment interruption
- The ORR was 75% in MCL, 38% in FL, and 18% in DLBCL
 - The majority of responses were seen at higher doses in FL and DLBCL, whereas responses were seen at all target dose levels in MCL
 - Complete responses in patients with FL and MCL were durable with sustained treatment
- Venetoclax is being evaluated with combination chemotherapy and targeted agents

Cancer Center

BCL-2 Inhibitors in FL: Unanswered Questions

- What determines response
- Duration of treatment
- Combine vs. sequence
 - Will combination tx overcome lack of priming/ microenvironment?
 - Curative potential vs. treatment as chronic conditions
- Best combinations with traditional agents or other targeted therapies
- Combinations with immunotherapiers learning Combinations with immunotherapiers of Combinations with immunotherapiers with the Combination with immunotherapiers with the Combination with immunotherapiers with the Combination with immunotherapiers with the Com



Backup Slides



- APG-1252 Ascentage Pharma Group Inc.
- Oblimersen
- SPC2996, a LNA antisense molecule against Bcl-2 Santaris Pharma A/S
 - oligonucleotide comprising 16 monomeric units (16-mer), of which four DNA nucleotides are replaced with locked nucleic acid nucleotides.11 Although SPC2996 differs in only three nucleotides from the oblimersen sequence, the incorporation of novel locked nucleic acid into the molecule may offer several advantages over the traditional phosphorothioate oligonucleotides, including increased target